

Analysis of the Achievement of Sustainable Development Goals by Regions of the Russian Federation in the Implementation of Strategic Planning Documents

Anton Kosyanenko, Head of the Department for Audit of Economic Development

Audit Subject

- > SDG indicators observed at the federal and regional levels
- Public authorities and other organizations activities in the implementation of strategic planning documents aimed at achieving the SDG indicators in the regions of the Russian Federation

Auditees



Ministry of Economic Development of the Russian Federation



Federal State
Statistics Service

Scope of the Audit

- Coherence of regional strategies with SDGs
- SDG financing
- Monitoring and dynamics of SDG indicators
- > Stakeholders cooperation on for the SDGs achievement

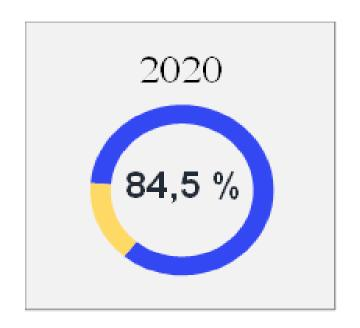
Coherence of Regional Strategies with SDGs

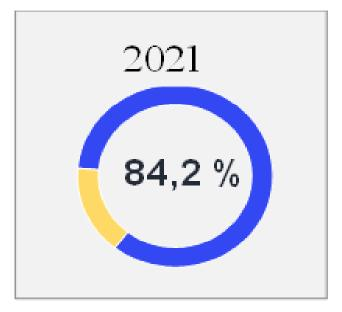
SDGs	Vladimir Region	Volgograd Region	Voronezh Region	Lipetsk Region	Nizhny Novgorod Region	Republic of Tatarstan	Samara Region	Chelyabinsk Region	Sevastopol
1	\checkmark	✓	✓	✓	✓	✓	√	✓	\checkmark
2	✓	✓	✓	✓	✓	✓	✓	✓	✓
3	✓	✓	✓	✓	✓	✓	✓	✓	✓
4	✓	✓	✓	✓	✓	✓	✓	✓	✓
5	✓	×	✓	✓	ж	✓	✓	✓	×
6	✓	✓	✓	✓	✓	✓	✓	✓	✓
7	✓	✓	✓	✓	✓	✓	✓	✓	✓
8	✓	✓	✓	✓	✓	✓	✓	✓	✓
9	✓	✓	✓	✓	✓	✓	✓	✓	×
10	✓	✓	✓	✓	✓	✓	✓	✓	✓
11	✓	✓	✓	✓	✓	✓	✓	✓	✓
12	✓	✓	✓	✓	✓	✓	✓	✓	✓
13	×	✓	✓	✓	✓	√	>	✓	×
14	×	×	✓	×	✓	×	×	×	✓
15	✓	✓	✓	✓	✓	✓	✓	✓	✓
16	×	✓	✓	✓	✓	✓	✓	✓	×
17	×	✓	✓	✓	✓	✓	✓	✓	×

- Coverage of SDG targets 20 to 97 targets (12% to 57%)
- A number of SDG targets are not taken into account because they are not relevant or they are not within the competence of a region

SDG Financing

Average share of programmatic expenditures of regional budgets associated with SDGs







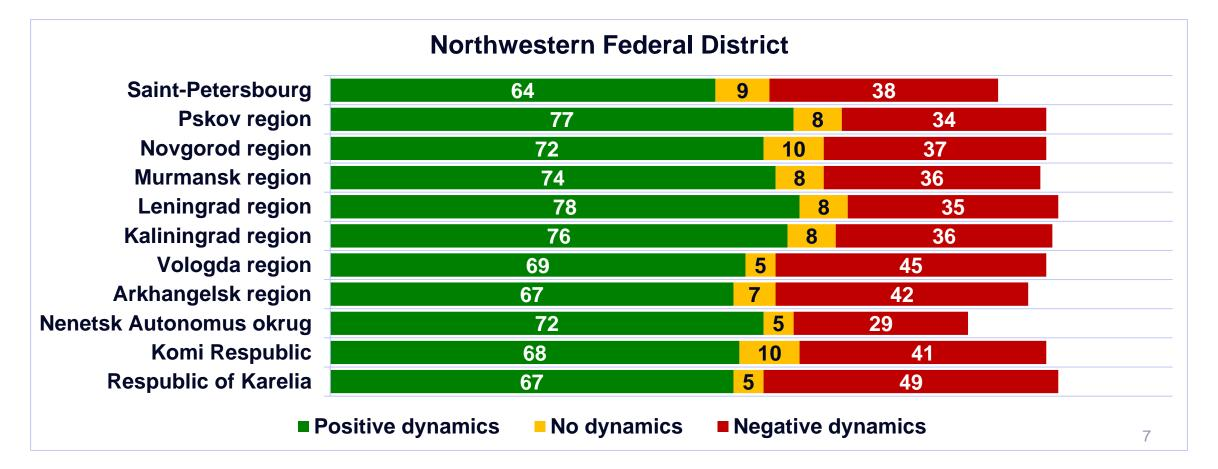
For 2022, the data were collected for the first half of the year

Monitoring of SDG Indicators

- ➤ 112 of 176 indicators from the National list are disaggregated to regional level
- There exist practices of monitoring additional indicators in the regions
- Indicators of SDG 14: Life Below Water and SDG 16: Peace, Justice, and Strong Institutions aren't disaggregated to the regional level

Dynamics of SDG Indicators

- > The total number of observed indicators ranges from 106 to 122
- ➤ There is a positive dynamics in more than a half of the regions of the Russian Federation for 69% of the indicators



Dynamics of SDG Indicators



- SDG 4: Quality Education the largest share of indicators with positive dynamics
- > SDG 3: Good Health and Well-Being the largest share of indicators with negative dynamics

Stakeholders Cooperation

- Inter-agency cooperation between federal and regional authorities on the achievement of the SDGs is carried out through regional projects and programs
- ➤ Government, businesses, expert community and general public fragmentary contribute to the implementation of the SDGs
- Businesses proactively publish ESG reports

Recommendations

- on organizing a system for monitoring and controlling the achievement of SDG indicators and determining planned values for regions of the Russian Federation
- on measures aimed at raising awareness and increasing engagement of all stakeholders in the SDG implementation (including non-financial reporting)
- on developing and distributing a register of best regional practices of the SDG implementation
- on expanding the list of national indicators, including those disaggregated to the regional level

